









P/V↓


F/R ↑







FOR MORE INFORMATION including fitting instructions, visit our website or scan the QR code



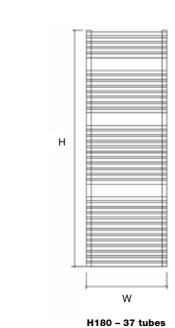
↑F/R

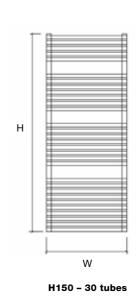
H80 - 16 tubes

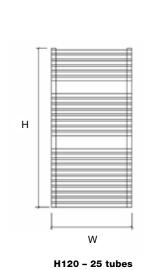


 $\mathbf{F} = \text{Flow } \mathbf{R} = \text{Return } \mathbf{P} = \text{Plug } \mathbf{V} = \text{Vent}$









MODEL	HEIGHT (mm)	WIDTH (mm)	PIPE CENTRES (mm)	WATTS Δt 50°C	BTUs Δt 50°C	ELECTRIC ELEMENT WATTAGE	WHITE (inc VAT)	ANTHRACITE 7016 TEXTURE (inc VAT)	RAL COLOUR / FINISHES (inc VAT)	WEIGHT (kgs)
CUT 50/80	720	486	450	486	1658	300	£728.40	£728.40	£801.60	11
CUT 50/120	1163	486	450	790	2695	600	£968.40	£968.40	£1,065.60	18
CUT 50/150	1440	486	450	912	3112	900	£1,140.00	£1,140.00	£1,254.00	20
CUT 50/180	1720	486	450	1064	3630	900	£1,587.60	£1,587.60	£1,747.20	24
CUT 60/80	720	586	550	586	1999	600	£844.80	£844.80	£930.00	13
CUT 60/120	1163	586	550	935	3190	900	£1,068.00	£1,068.00	£1,174.80	21
CUT 60/150	1440	586	550	1099	3750	900	£1,243.20	£1,243.20	£1,368.00	24
CUT 60/180	1720	586	550	1283	4378	900	£1,692.00	£1,692.00	£1,861.20	28
CUT 75/80	720	746	710	747	2549	600	£932.40	£932.40	£1,026.00	16
CUT 75/120	1163	746	710	1213	4139	900	£1,190.40	£1,190.40	£1,310.40	26
CUT 75/150	1440	746	710	1399	4773	900	£1,453.20	£1,453.20	£1,599.60	30
CUT 75/180	1720	746	710	1633	5572	900	£1,882.80	£1,882.80	£2,071.20	35

* All items in bold – 7-10 working days delivery

* All items not in bold - 4-6 weeks delivery



(please see pages 138-148)

ADDITIONAL EXTRAS:

Electric Version (Essential Element) + £144.00 Dual Fuel Version (please add price of correct size element from Accessories pages)









Finishes page 150