# HOME (+)

HEATER CONTROLLER – VERTICAL







TEMPERATURE SENSOR/ REMOTE CONTROLLER



## **GUIDE & USER MANUAL**

HEATER CONTROLLER H+ WIFI | TEMPERATURE SENSOR



- 1. The heater should be installed by a qualified person.
- 2. Bathroom radiators fitted with electric heaters should be fixed not less than 60 cm from a bath, shower or wash basin, and never above abath.
- 3. For the heater permanently connected (hard wire) there must be applied a cut-off device from the mains. Such a device must disconnect the heater from the supply mains in 2 poles, with contact separation of at least 3 mm.
- 4. This appliance can be used by children aged from 8 years and above and persons with reduced physical, sensory or mental capabilities or lack of experience and knowledge if they have been given supervision or instruction concerning use of the appliance in a safe way and understand the hazards involved
- 5. Children shall not play with the appliance. Cleaning and user maintenance shall not be made by children without supervision.
- 6. The heater MUST BE DISCONNECTED before cleaning the casing. AVOID SOAKING THE CASING.
- 7. One radiator valve must always be open when a heater is in use (liquid thermal expansion).

**CAUTION:** To avoid the risk of fire or electric shock the heater should be protected from water spray or flooding. This appliance is not intended for use by persons (including children) of limited physical, sensory or mental abilities, or persons inexperienced or not familiar with the appliance, unless supervised or instructed on the appliance use by persons responsible for their safety. Particular attention should be paid to children, to preclude playing with the appliance by them. Exclamation mark on triangular field signals: **V** information important for the user.

CAUTION: electric shock hazard!, lightning mark ended with arrow on triangular field V

**CAUTION:** in order to reduce electric shock hazard, do not remove the casing (nor its rear cover). There are no userserviceable parts inside the appliance; the product must be returned to the manufacturer for repair via the distributor who sold the product.

#### **GUARANTEE TERMS:**

Guarantee is granted by manufacturer for 24 months period star ting from date of sale, but no longer than 36 months from date of the heater manufacture. Defects revealed within this period, resulting from a fault of manufacturer will be repaired free of charge or the item replaced with new, equivalent one. Term of complaints' investigation up to 14 (fourteen) days from date of submission to the manufacturer.

#### Guarantee does not cover:

- 1. Using of product in a manner noncompliant with attached instructions.
- 2. Any visible damage to the heating element or controller due to improper use. Damaging of manufacturer's seals makes the guarantee null and void.

In the event that Heatpol are unable to repair or replace this product we reserve the right to refund the purchase price as an alternative.

#### **GUARANTEE CARD**

Serial No.:

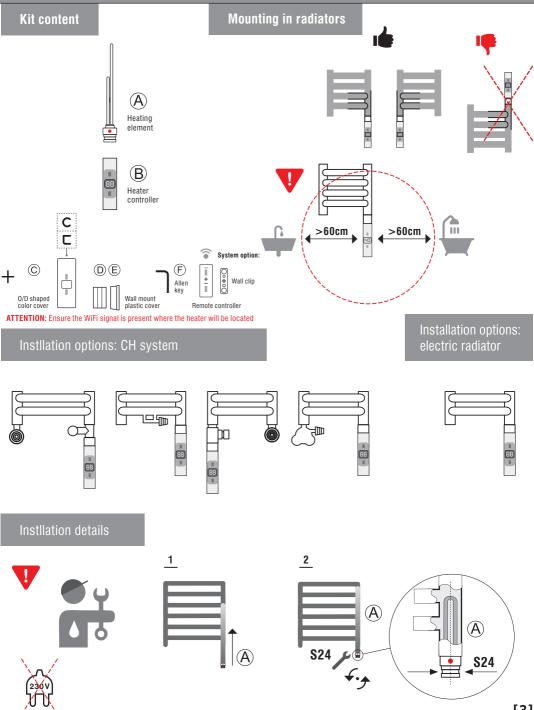
Date of sale:

#### Stamp of retail outlet, signature of seller

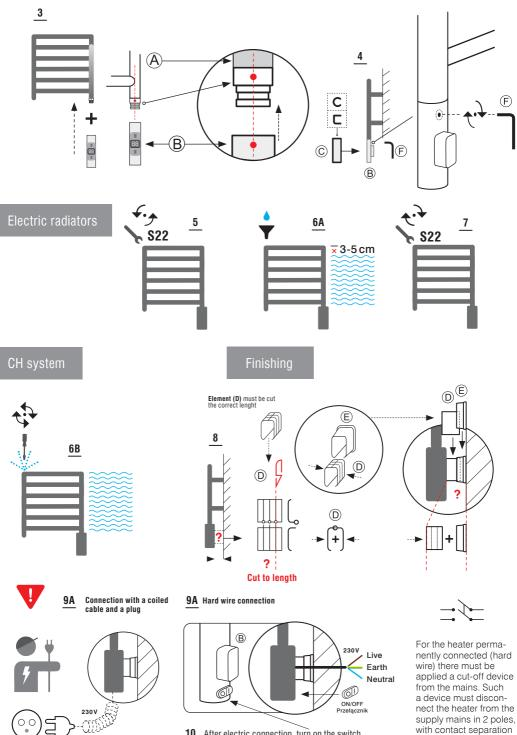
**Caution:** The guarantee card should be legibly filled in retail outlet. Any corrections on the guarantee card will invalidate the guarantee. Guarantee card valid only with proof of purchase.

## www.homeplus-system.com

**USER MANUAL:** Heating element + Heater controller (vertical) H+



[3]

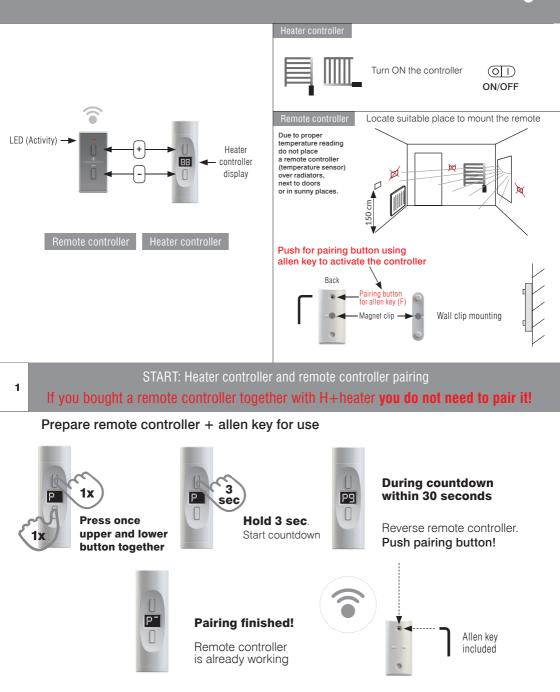


**10** After electric connection, turn on the switch (concern only hard wire connection)

of at least 3 mm

[4]

## USER MANUAL: How to use remote controller (to control the heater controller)



For H+h WiFi controller please download smartphone application from [5] www.supla.org and follow the instruction.

4





Run the heater controller via remote controller Hold upper button for 3 seconds

Switch off the controller via remote controller Hold lower button for 5 seconds

40°C Standard heating temperature

7



10°C - 65°C\* Select temperature

### TURBO mode activation





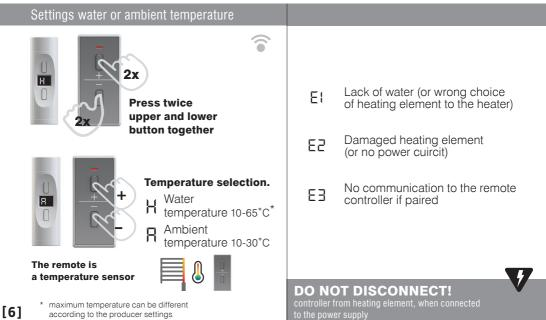


TURBO mode activation - max heating temperature Hold button for 3 seconds





**h** Off selection







## **DOWNLOAD APPLICATION SUPLA.ORG**



System requirements: ANDROID 3.1/IOS 8,2 or the latest version.

Please check whether the WiFi network frequency is 2,4 GHz.WiFi module works only with this frequency.

Install the application on your devices. The app will easily guide you through individual installation steps.

